Sonoita-Elgin Fire District

Fire Chief

Board Update January 2025



2024-2026 Strategic Plan

- The plan has been uploaded to the SEFD website
- The Implementation Team met on January 13th and will continue to meet monthly in 2025 the second Monday of each month
- We have started to complete selected objectives and will provide a full update today





Administration/Budget

- SCC Treasurer update, developments and costs incurred to date, discrepancy with amounts received and owed, interview with FBI/US Attorney
- DFFM grant submitted for new apparatus

PSPRS Local Board

• The Local Board met last month and will meet again in the spring or as needed





Operations

- New Recruits
 - No new recruits started the process in Dec
 - We anticipate needing to hire another FF/EMT and will be looking for a FF/PM





Operations

- Apparatus
 - The pumper/tender is here and in service!
- Lighting improvement project in the primary bay is complete. We will next work on the back bay.
- The room dedicated to cardio workouts is being updated
- District Growth/Development
 - Planned subdivisions
 - Papago Springs
 - AZ 82
 - Proposed dude ranch
 - Proposed Wineries
 - 4 Tails
 - Brigand
- Neighboring Agency News/Developments
- Firewise and Fuels Mitigation News and Updates





E821

2004 PierceType 1Pumper/Tender2000-gallon tank

Will serve as reserve Type 1 and water shuttle



SEFD Response Map

Purple- District (approx. 95sq miles)

Orange- Fire Response Area (approx. 350sq miles)

Blue- CON (approx. 725sq miles)



Incidents by Service Type

EMS- 36

Fire- 3

Service- 28



Incidents by Service Type **2024**

EMS-401

Fire- 47

Service-294

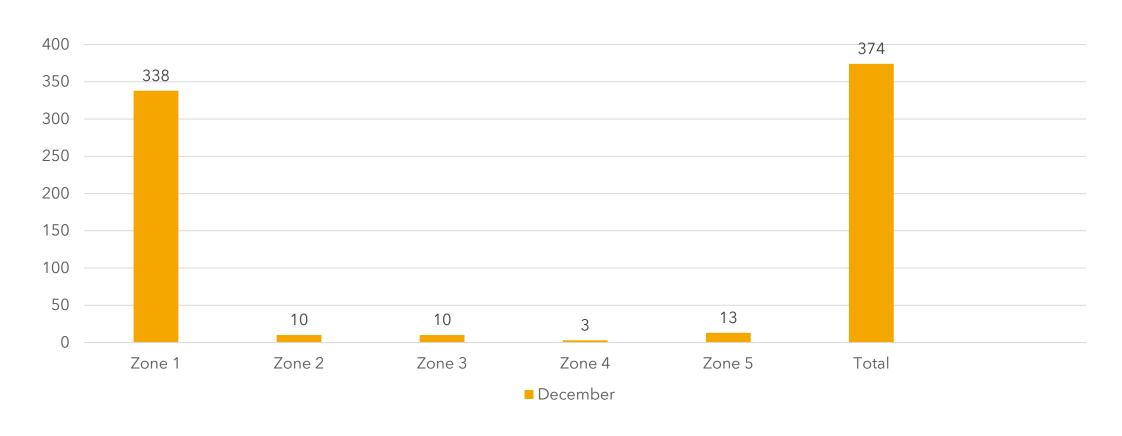


Incidents by Service
Type **Jan 25** Forward

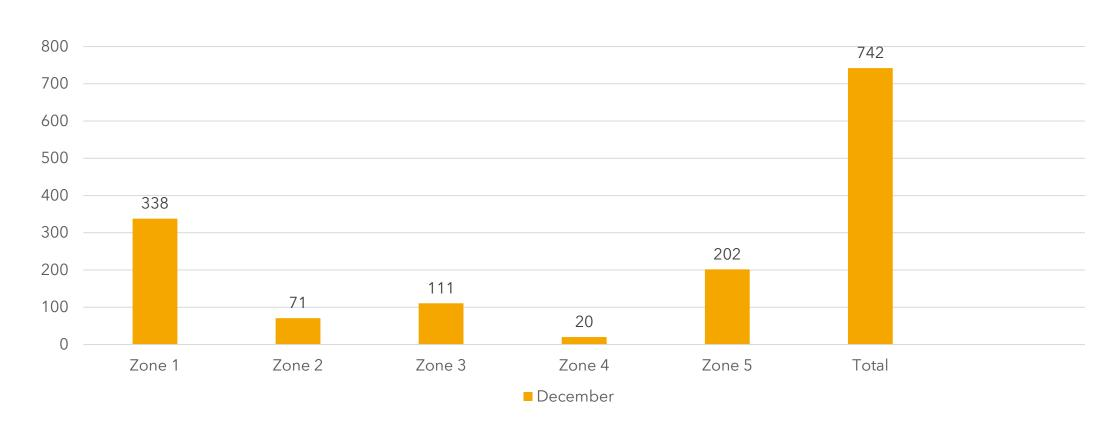
FireRescue & EMSServiceGood IntentFalse Alarm & False
Call-



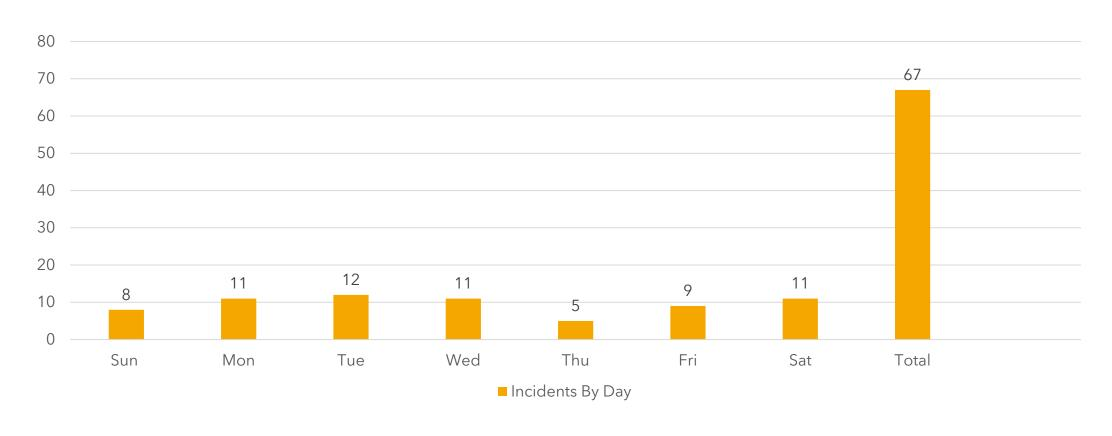
Incident Count By Zone



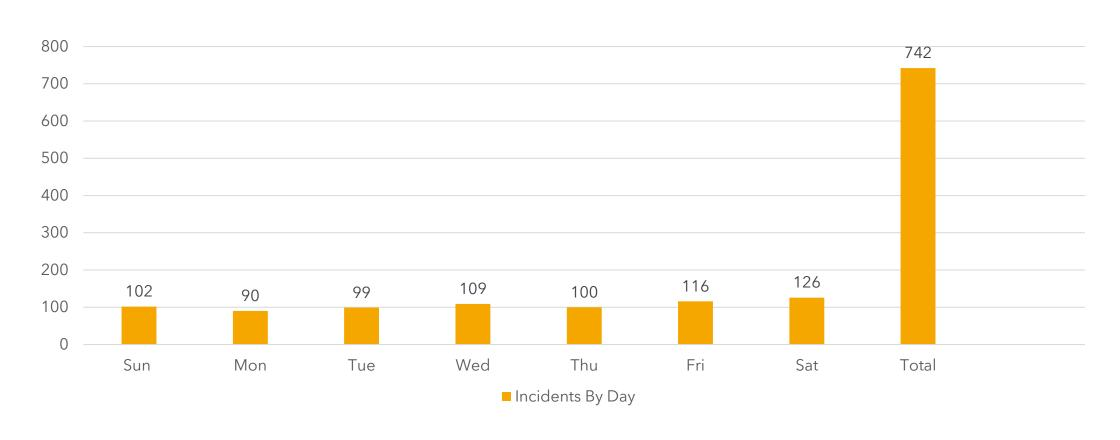
Incident Count By Zone 2024



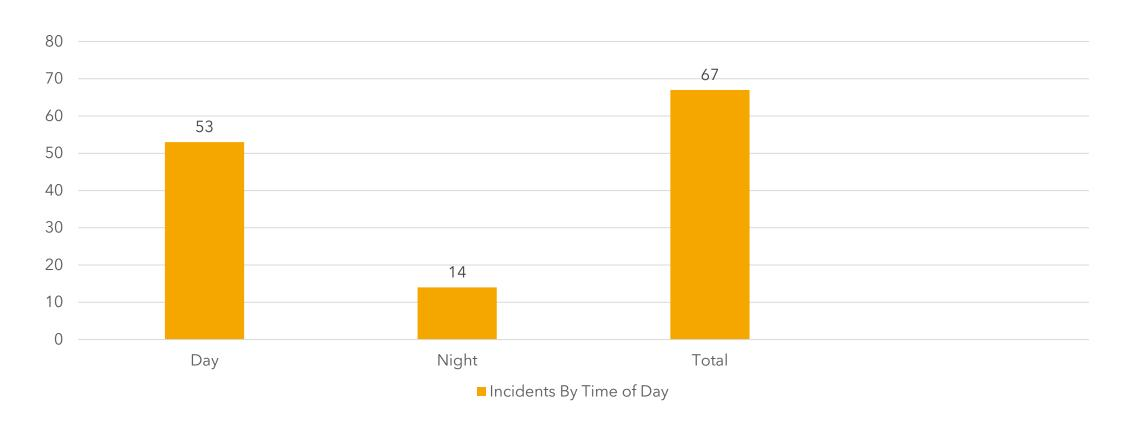
Incident Count By Day



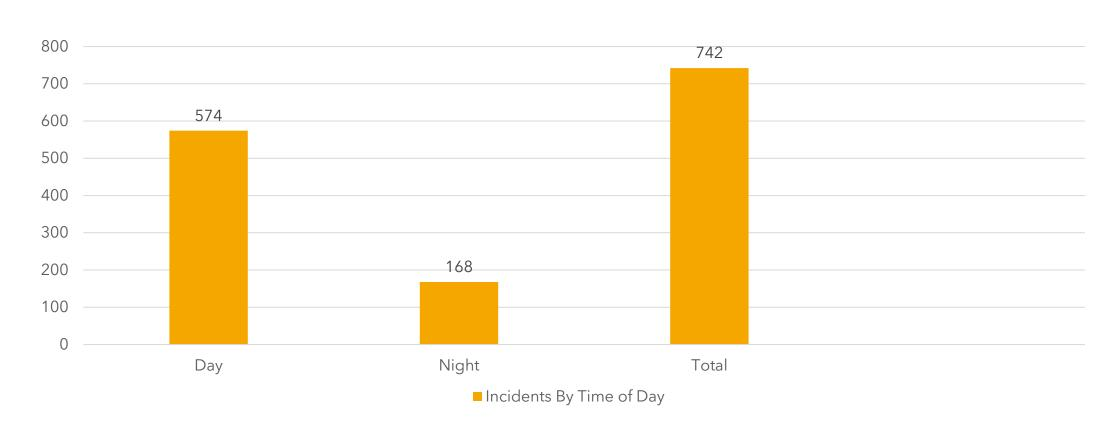
Incident Count By Day 2024



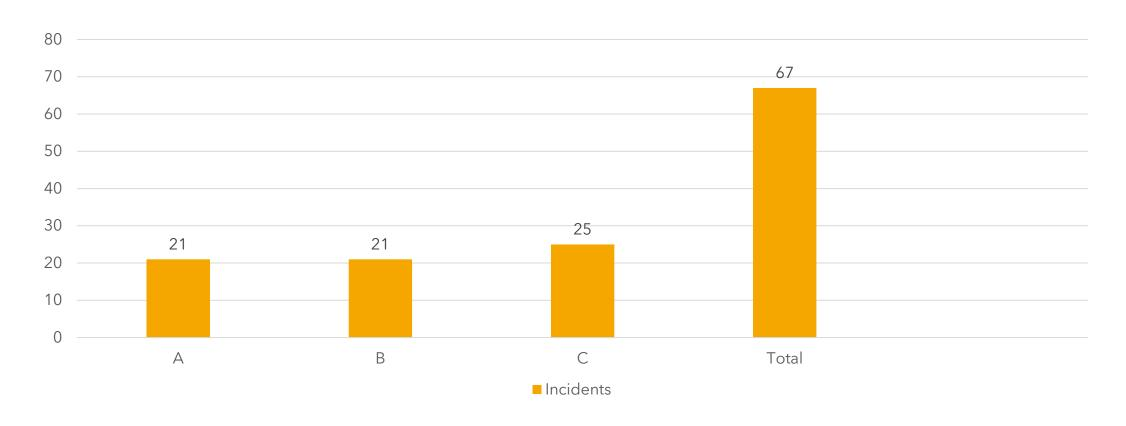
Incident Count By Time



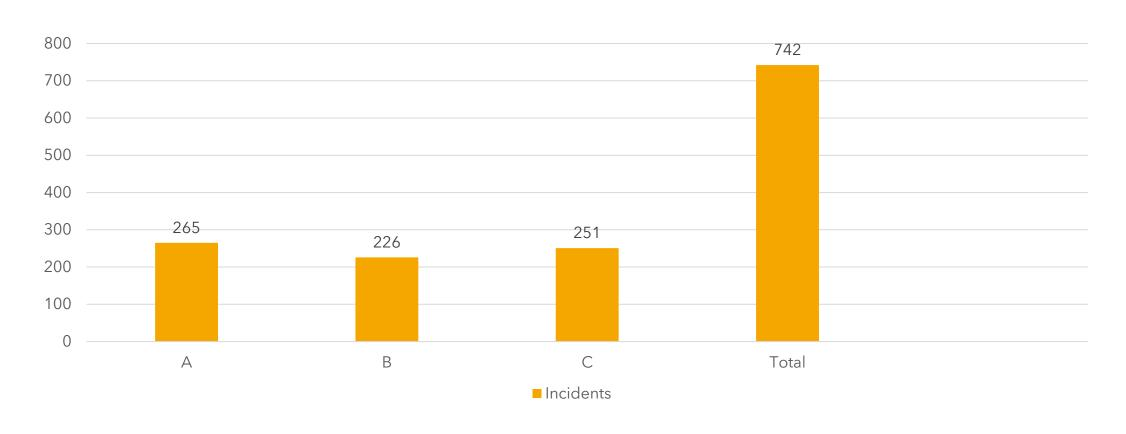
Incident Count By Time 2024



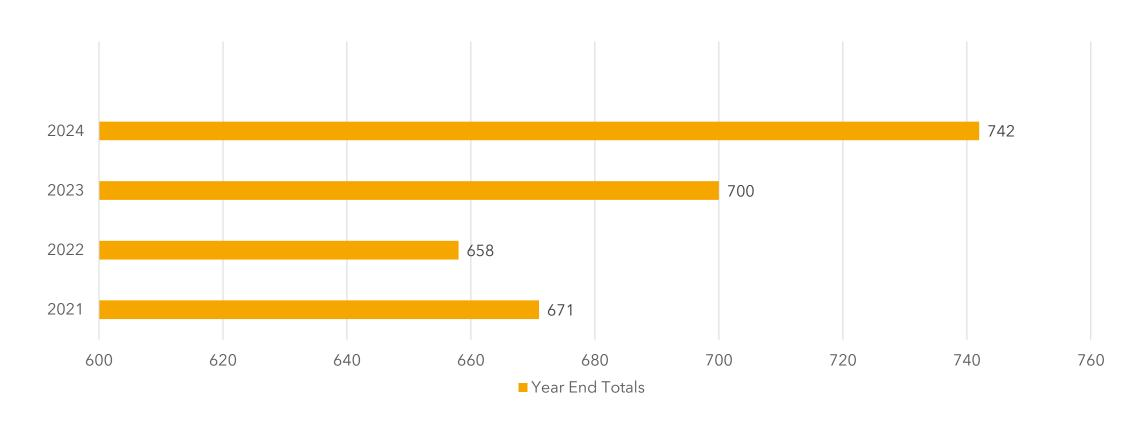
Incident Count By Shift



Incident Count By Shift 2024



Incidents by Year



Incidents 2024 v 2025

2024	Incidents Total	2025	Incidents Total
January	59	January	
February	46	February	
March	62	March	
April	51	April	
May	60	May	
June	52	June	
July	71	July	
August	60	August	
September	63	September	
October	84	October	
November	67	November	
9/4/20XX December	67 Present	tatio ^{9/4/20XX} December	

Certificate of Necessity (CON)

- HAAS devices have been installed in all ambulances to meet HB2609 requirements
- We have end of year reporting to do for AZ DHS that will be completed by the end of December



Legislative Update

House Senate Notes

Questions?